Proxy voting report

July-December 2021



CSC engages both external active managers and CGI Glass Lewis (CGL) to provide research and proxy voting advice for all of its unimpeded Australian and international equities holdings. This relationship has increased CSC's voting transparency in equity markets.

1. Proxy Voting in Australia

Figures A.1 and A.2 below summarise CSC's proxy voting activity over the last three consecutive 6-month periods in Australia. Over the most recent six-month period to 31 December 2021:

- CSC exercised its vote on 1,390 proposals in respect of 230 Australian companies.
- As is common, the majority of proposals related to director elections and executive compensation structures, making up 41% and 43% of the total proposals put to shareholders, respectively.
- Within the board-related and compensation categories, CSC voted against approximately 6% and 6% of proposals, respectively.
- Compared to the prior corresponding period, the number of companies receiving secondstrikes or more in respect of their remuneration reports decreased from 3 to 17.

Figure A.1: CSC proxy voting activities in Australia.

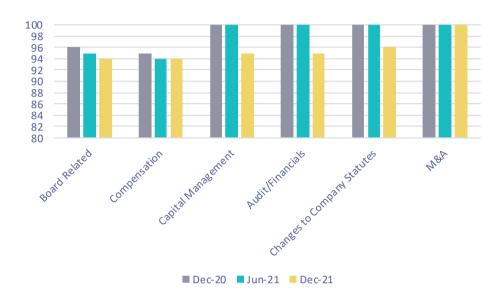
	6-month period to		
	Dec-20	Jun-21	Dec-21
Total number of companies	191	57	230
Total number of meetings	196	59	238
Total number of proposals	1103	268	1390
Board related	44%	43%	41%
Compensation	40%	37%	43%
Ca pital Management	6%	7%	6%
Audit/Financials	1%	2%	2%
Changes to Company Statutes	5%	3%	3%
M&A	0%	3%	1%
Shareholder Proposals	2%	3%	2%
Other	2%	2%	2%
Total number of board spills resolutions*	11	3	17

^{*}Occurs when the company receives a second–strike or more on its remuneration report.

Figure A.2: Summary statistics of CSC's exercised votes.

CSC Australia Proxy Voting: December 2020 - December 2021

Percentage of "FOR" votes



1.1 Compensation

- CSC supports compensation arrangements for management and directors that are
 reasonable and fit for the purpose of attracting and rewarding talent. In assessing
 non-binding resolutions to adopt compensation reports, CSC expects to see
 clear and concise compensation reports that disclose all relevant information,
 facilitate understanding of the company's compensation policy and are aligned with
 shareholder interests.
- Between January and July 2021, CSC's votes were exercised in respect of 599
 resolutions seeking support for compensation reports. CSC voted against 35 of those
 reports for failure to meet the expectations outlined above.
- Where a company receives more than 25% of votes against its remuneration report in two consecutive years or more, the Corporations Act grants shareholders the right to vote on whether the entire board should be re-elected. These reforms also prohibit key management personnel from voting on: (1) the remuneration report; (2) any two-strike board spill; and (3) from hedging incentive remuneration. It effectively removes the ability for executives to vote and approve their own pay. Shareholder approval is now also required for a declaration of "no vacancy" (previously used by boards to limit board size).
- In line with our investment-manager recommendations, CSC voted on 17 board spill resolutions during the period, supporting company recommendations against the resolution.

1.2 Director Election

• CSC considered 523 proposals for director elections, rejecting 16 proposals.

2. Proxy Voting in International Markets

Over the most recent six-month period to 31 December 2021:

- CSC exercised its vote on 3,497 proposals in respect of 328 international companies.
- Of these, 52% were board-related director elections, followed by audit/financials, compensation, and capital management.

 $Figures A.3 \ and \ A.4 \ below \ summarise \ CSC's proxy \ voting \ activity over the \ last three \ consecutive \ 6-month \ periods \ in \ international \ markets.$

Figure A.3: CSC proxy voting activities in international markets.

		6-month period to		
	Dec-20	Jun-21	Dec-21	
Total number of companies	394	1461	328	
Total number of meetings	436	1591	360	
Total number of proposals	4512	21875	3497	
Boardrelated	49%	58%	52%	
Compensation	14%	12%	14%	
Capital Management	8%	6%	7%	
Audit/Financials	12%	13%	12%	
Changes to Company Statutes	7%	4%	6%	
M&A	2%	1%	2%	
ShareholderProposals	1%	2%	1%	
Meeting Administration	4%	2%	3%	
Other	4%	2%	2%	

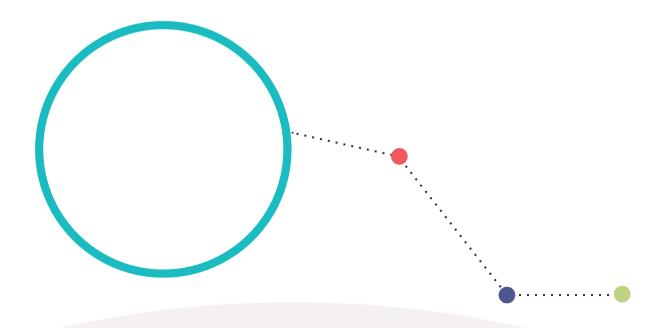


Figure A.4: Summary statistics of CSC's exercised votes.

International Proxy Voting: December 2020 – December 2021

Percentage of "FOR" votes

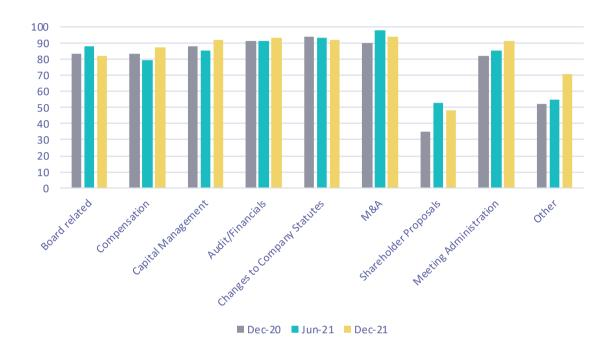


Figure A.5: CSC international voting by region.

Figure A.5 below presents the number of proposals CSC voted in each international region. As is common, the high proportion of "Take No Action" in Europe was concentrated in Switzerland. Switzerland allows share blocking (i.e. blocking shares from trading for a period prior to the shareholder meeting) and CSC's voting policy is to vote Take No Action in such cases.

International Proxy Voting: Proxy Proposals by Region and Vote Status

